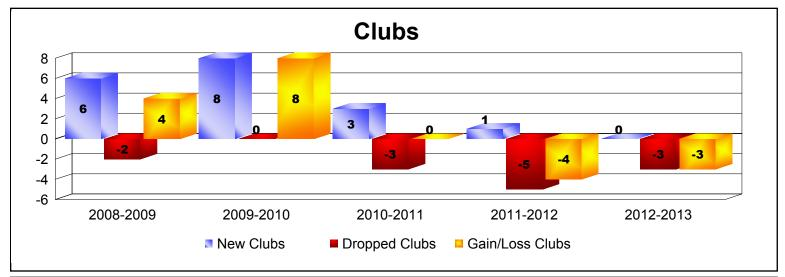
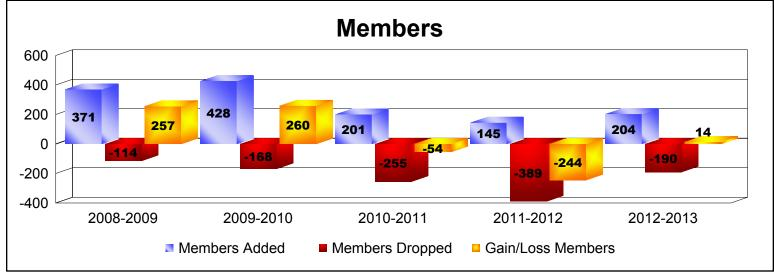
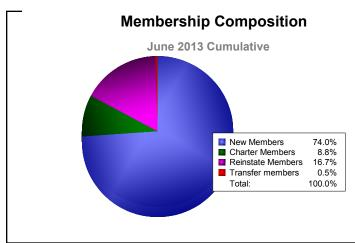
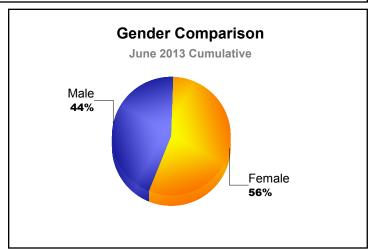
District 352 As of June 2013 Cumulative

Year	New Clubs	Dropped Clubs	Gain/ Loss Clubs	New Members	Charter Members	Reinstate Members	Transfer Members	Total Member Added	Total Members Dropped	Gain/ Loss Members
2008-2009	6	-2	4	220	147	1	3	371	-114	257
2009-2010	8	0	8	214	196	12	6	428	-168	260
2010-2011	3	-3	0	124	70	1	6	201	-255	-54
2011-2012	1	-5	-4	85	20	37	3	145	-389	-244
2012-2013	0	-3	-3	151	18	34	1	204	-190	14
Average	4	-3	1	159	90	17	4	270	-223	47









MBR0065 Page 1 of 1 9/12/2013 11:20:18AM